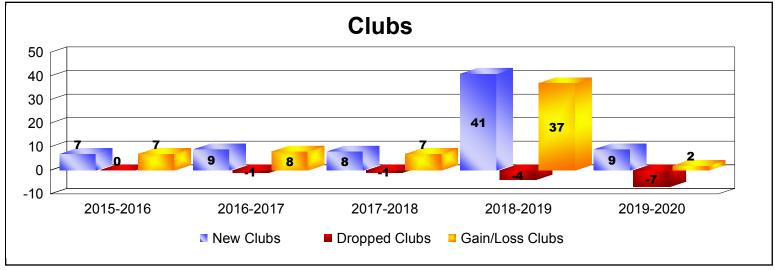
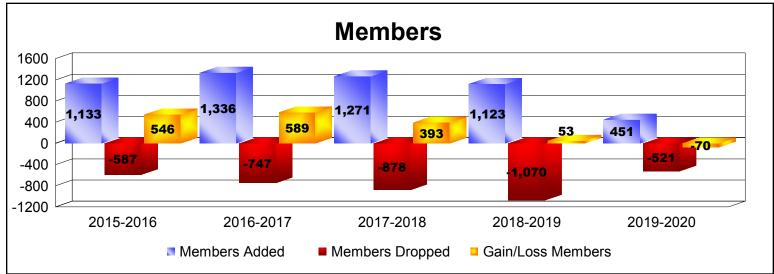
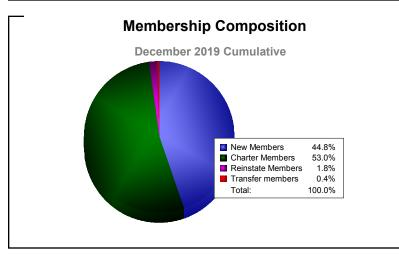
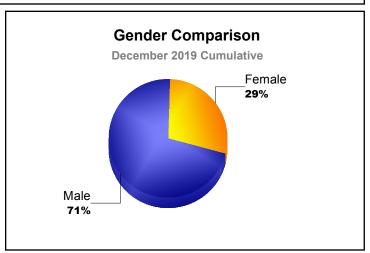
District 3233E1 As of December 2019 Cumulative

Year	New Clubs	Dropped Clubs	Gain/ Loss Clubs	New Members	Charter Members	Reinstate Members	Transfer Members	Total Member Added	Total Members Dropped	Gain/ Loss Members
2015-2016	7	0	7	492	480	155	6	1133	-587	546
2016-2017	9	-1	8	910	334	79	13	1336	-747	589
2017-2018	8	-1	7	890	307	61	13	1271	-878	393
2018-2019	41	-4	37	481	572	59	11	1123	-1070	53
2019-2020	9	-7	2	202	239	8	2	451	-521	-70
Average	15	-3	12	595	386	72	9	1063	-761	302









MBR0065 Page 1 of 1 1/6/2020 4:34:52AM